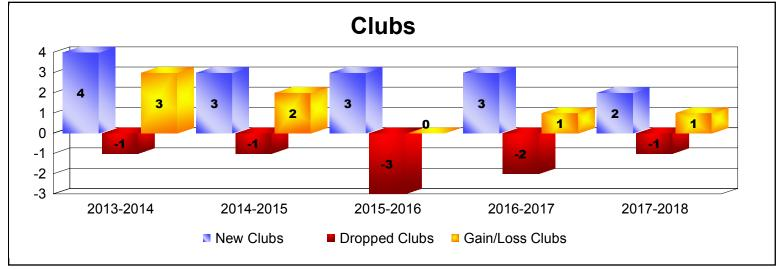
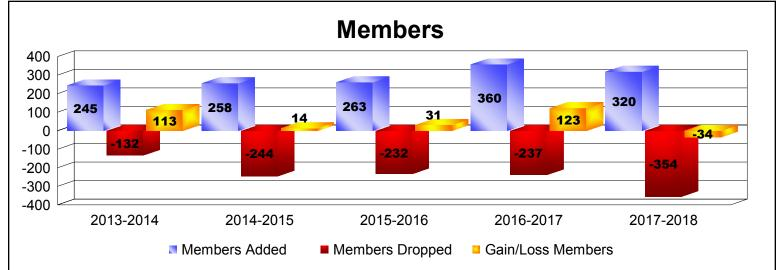
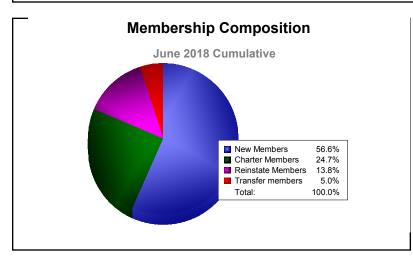
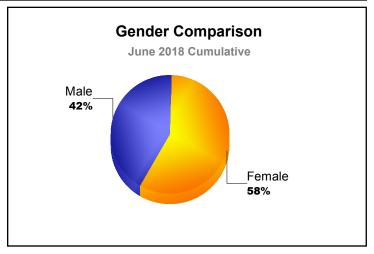
District B 8 As of June 2018 Cumulative

Year	New Clubs	Dropped Clubs	Gain/ Loss Clubs	New Members	Charter Members	Reinstate Members	Transfer Members	Total Member Added	Total Members Dropped	Gain/ Loss Members
2013-2014	4	-1	3	133	100	11	1	245	-132	113
2014-2015	3	-1	2	137	79	36	6	258	-244	14
2015-2016	3	-3	0	126	107	28	2	263	-232	31
2016-2017	3	-2	1	277	76	6	1	360	-237	123
2017-2018	2	-1	1	181	79	44	16	320	-354	-34
Average	3	-2	1	171	88	25	5	289	-240	49









MBR0065 Page 1 of 1 8/27/2018 9:27:40AM